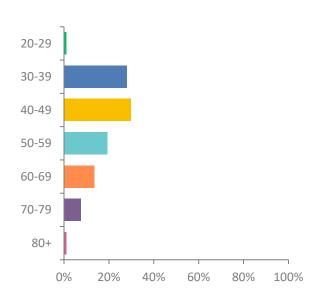
OPA FEE SURVEY N=974

DEC/22



OPA Age Range



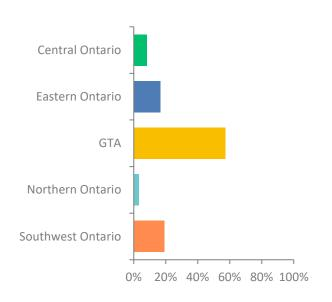
ANSWER CHOICES	RESPONSES	
20-29	1.03%	10
30-39	28.04%	272
40-49	29.69%	288
50-59	19.18%	186
60-69	13.51%	131
70-79	7.53%	73
80+	1.03%	10
TOTAL		970

OPA Gender Profile

ANSWER CHOICES	RESPONSES	
Man	20.94%	204
Woman	77.41%	754
Transgender	0%	0
Two-Spirit	0.21%	2
Non-binary	0.10%	1
Prefer not to answer	1.33%	13
TOTAL		974

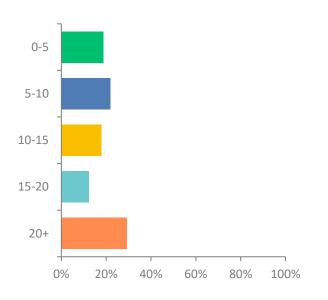
Answered: 974

OPA Geographic Distribution



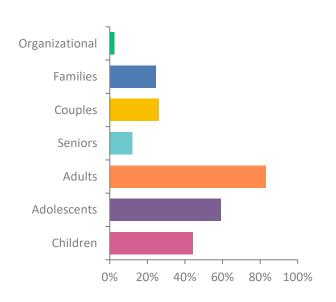
ANSWER CHOICES	RESPONSES	
Central Ontario	8.22%	79
Eastern Ontario	16.86%	162
GTA	57.23%	550
Northern Ontario	3.43%	33
Southwest Ontario	19.25%	185
TOTAL		1009

OPA MEMBER EXPERIENCE PROFILE



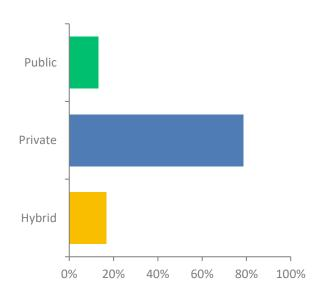
ANSWER CHOICES	RESPONSES	
0-5	18.80%	182
5-10	21.80%	211
10-15	17.87%	173
15-20	12.29%	119
20+	29.24%	283
TOTAL		968

OPA AUTHORIZED AREAS OF PRACTICE POPULATION



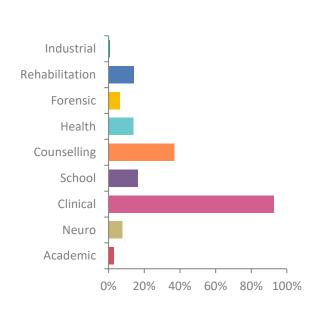
ANSWER CHOICES	RESPONSES	
Organizational	2.69%	26
Families	24.61%	238
Couples	26.27%	254
Seniors	12.10%	117
Adults	83.14%	804
Adolescents	59.26%	573
Children	44.16%	427
TOTAL		2439

OPA SECTOR PROFILE



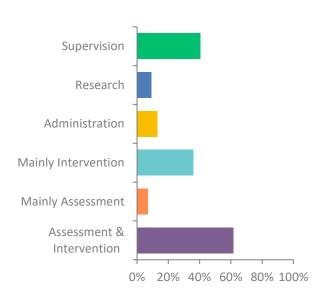
ANSWER CHOICES	RESPONSES	
Public	13.33%	129
Private	78.72%	762
Hybrid	16.74%	162
TOTAL		1053

OPA MEMBERSHIP AREAS OF DECLARED COMPETENCE PROFILE



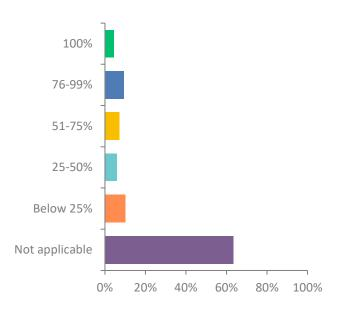
ANSWER CHOICES	RESPONSES	
Industrial	0.72%	7
Rehabilitation	14.24%	138
Forensic	6.30%	61
Health	13.93%	135
Counselling	36.95%	358
School	16.41%	159
Clinical	92.67%	898
Neuro	7.84%	76
Academic	3.10%	30
TOTAL		1862

OPA PRACTICE PROFILE



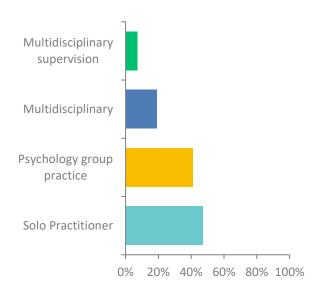
ANSWER CHOICES	RESPONSES	
Supervision	40.39%	391
Research	8.99%	87
Administration	12.91%	125
Mainly Intervention	36.16%	350
Mainly Assessment	6.82%	66
Assessment & Intervention	61.57%	596
TOTAL		1615

OPA PERCENTAGE OF TIME PERFORMING WITHIN PUBLIC PRACTICE



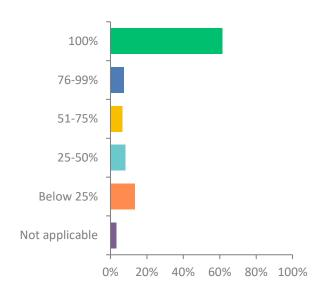
ANSWER CHOICES	RESPONSES	
100%	4.24%	40
76-99%	9.43%	89
51-75%	7.10%	67
25-50%	5.83%	55
Below 25%	9.96%	94
Not applicable	63.45%	599
TOTAL		944

OPA PRACTICE MODEL PROFILE



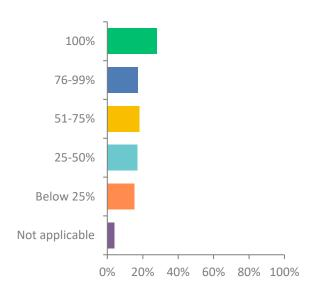
ANSWER CHOICES	RESPONSES	
Multidisciplinary supervision	7.37%	71
Multidisciplinary	19.11%	184
Psychology group practice	40.91%	394
Solo Practitioner	47.25%	455
TOTAL		1104

OPA PERCENTAGE OF TIME WITHIN PRIVATE PRACTICE



ANSWER CHOICES	RESPONSES	
100%	61.38%	596
76-99%	7.42%	72
51-75%	6.49%	63
25-50%	8.14%	79
Below 25%	13.39%	130
Not applicable	3.19%	31
TOTAL		971

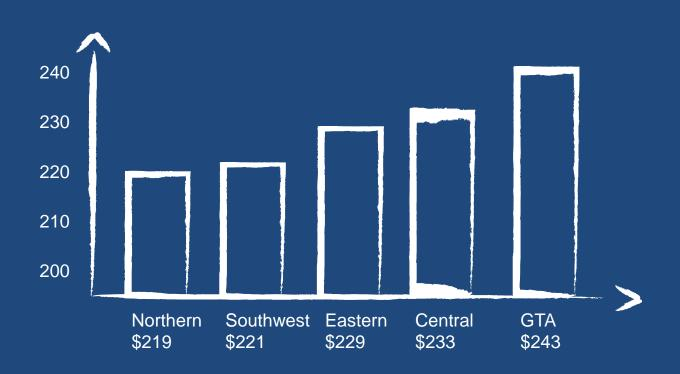
OPA VIRTUAL PRACTICE DEMOGRAPHICS



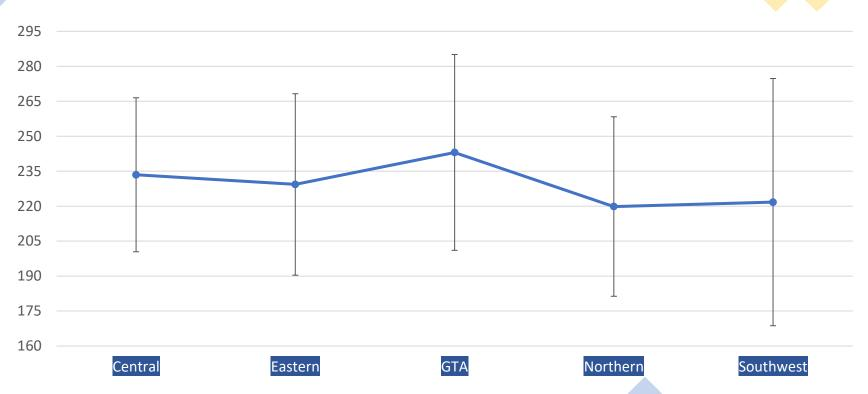
ANSWER CHOICES	RESPONSES	
100%	28.01%	270
76-99%	17.32%	167
51-75%	18.26%	176
25-50%	17.01%	164
Below 25%	15.46%	149
Not applicable	3.94%	38
TOTAL		964

Answered: 964

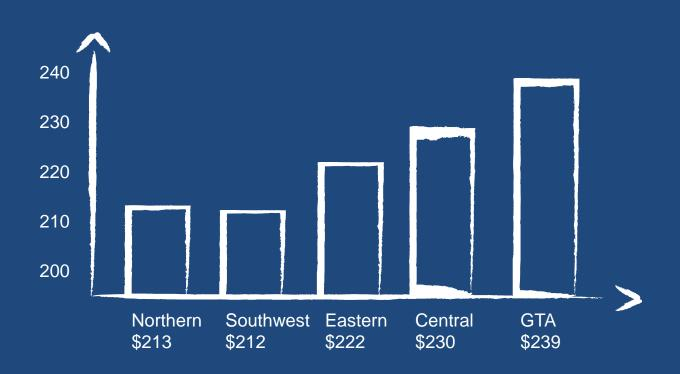
Regional Assessment Fee Mean



Psychology assessment mean fees by region OPA membership survey 2022



Regional Treatment Fee Mean



Psychology Treatment mean fees by region OPA membership survey 2022

